Pressure controller air data test set Model CPA8001



WIKA data sheet CT 29.01



for further approvals see page 4

Applications

- Altitude and altitude rate calibration
- Airspeed calibration
- Calibration of air data computers
- Military, commercial, helicopter
- Research and development laboratories

Special features

- Interchangeable reference sensors that can be changed via the front
- Large colour touchscreen with all necessary information
- Control stability 0.001 % of span
- Accuracy up to 0.009 % IS-50 (IntelliScale)



Pressure controllers air data test set, model CPA8001

Description

Application

The air data test set CPA8001 (ADTS) is a pressure controller specially designed for the calibration of measuring instruments of the aerospace technology. The CPA8001 controller can be used for calibration of both analogue altimeters, rate of climb indicators and speedometers and digital sensors or air data computers. Due to the modular structure of the air data test set model CPA8001, it ensures the greatest possible flexibility for assembly according to customer requirements.

Design

The CPA8001 is available either as a desktop instrument or as a 19" rack-mounted unit. The instrument is equipped with two control units with the reference pressure sensor CPR8001.

The sensor can be changed via the front, without taking out the complete controller (e.g. out of a calibration rig).

Functionality

A large, high resolution touchscreen, coupled with an intuitive and user-friendly menu navigation ensures the maximum operating convenience. The menu navigation is available in many languages. On the large touchscreen, all necessary information such as current measured value and set points for altitude, altitude rate, airspeed and acceleration can be found on a single screen. Optionally, the measured values can be also displayed in other pressure units. Moreover, the user can easily create extensive test programs using the instrument menu.

The controller can be remotely controlled via serial interfaces. For this, a wide range of command set emulations of other ADTS instruments are available.

Complete test and calibration systems

On request, complete mobile or stationary test systems can be manufactured. There is an IEEE-488.2, RS-232, USB and an Ethernet interface for communication with other instruments, and thus the instrument can be integrated into existing systems.

WIKA data sheet CT 29.01 \cdot 01/2016

Page 1 of 8



Specifications Model CPA8001

Reference pressure sensor - model CPR8001			
P _s -Sensor			
Measuring range	0 950 mbar abs. up to 0 1,253 mbar abs. 0 29.5 inHg at 0 °C up to 0 37 inHg at 0 °C		
Accuracy 1)	0.009 % IS-50 ²⁾		
P _t -Sensor			
Measuring range	0 1,355 mbar abs. up to 0 3,725 mbar abs. 0 40 inHg at 0 °C up to 0 110 inHg at 0 °C		
Accuracy	Standard: 0.01 % FS Optional: 0.01 % IS-50		
Q _c -Sensor			
Measuring range	-34 +100 mbar up to -34 +3,386 mbar -1 +3 inHg at 0 °C up to -1 +100 inHg at 0 °C		
Accuracy	0.01 % FS		
Optional barometric reference	Optional barometric reference		
Function	The barometric reference can be used to switch pressure types ³⁾ (absolute <=> gauge). With gauge pressure sensors, the measuring range of the sensors must begin with -1 bar in order to carry out an absolute pressure emulation.		
Measuring range	552 1,172 mbar abs.		
Accuracy	0.01 % of reading		
Vacuum reference sensor			
Measuring range	100 1,000 mtorr abs.		
Accuracy	0.4 % of reading		
Pressure units	38 and 2 user defined units		
Aviation units	Altitude: feet, miles, meter, kilometer Airspeed units: knots, mph, km/h, meter/s, mach		
Integrated sensors	Standard: depending on version, minimum 1 Option: additional barometric reference, vacuum reference sensor		

It is defined by the total measurement uncertainty, which is expressed with the coverage factor (k = 2) and includes the following factors: the intrinsic performance of the instrument, the measurement uncertainty of the reference instrument, long-term stability, influence of ambient conditions, drift and temperature effects over the compensated range during a periodic

Accuracy			
P _s Pressure Range	0.009 % IS-50 0 32 inHg abs.	0.009 % IS-50 0 34 inHg abs.	
Altitude	Sea Level ±2.5 ft 29,000 ft ±3.4 ft 41,000 ft ±5.7 ft	Sea Level ±2.5 ft 29,000 ft ±3.6 ft 41,000 ft ±6 ft	
Pressure	32 inHg ±0.0027 inHg 15 inHg ±0.00014 inHg 5 inHg ±0.00014 inHg	37 inHg ±0.003 inHg 15 inHg ±0.00015 inHg 5 inHg ±0.000115 inHg	
Q _c Pressure Range	0.01 % FS -1 32 inHg	0.01 % FS -1 80 inHg	
Airspeed	250 kn ±0.12 kn 500 kn ±0.05 kn 661 kn ±0.03 kn	250 kn ±0.31 kn 500 kn ±0.13 kn 661 kn ±0.08 kn 1,000 kn ±0.03 kn	

zero point adjustment.
0.009 % IS-50 accuracy: Between 0 ... 50 % of the scale range, the accuracy is 0.009 % of the half scale range and between 50 ... 100 % of the scale range, the accuracy is 0.009 % of For a pressure type emulation, we recommend a native absolute pressure sensor, since the zero point drift can be eliminated through a zero point adjustment.

Screen 9.0° colour TFT with touchscreen Resolution 4 6 digits Input methods capacitive touchscreen Connections Pressure connections 7/16°- 20 F SAE Pressure adapters 6 mm SWAGELOK® threaded pipe connection; others on request Filter elements all pressure ports have 20-micron filters Permissible pressure media dry, clean air or nitrogen Overpressure protection safety relief valve Permissible pressure Supply Port (P _S , P _t /Q _c) ~ 110 % FS Measure/Control Port (P _S , P _t /Q _c) max. 105 % FS Voltage supply Power supply AC 90 132 V or AC 180 264 V, 47 63 Hz Power consumption max. 100 VA Permissible ambient conditions Operating temperature 15 35 °C (59 95 °F) Storage temperature 0 70 °C (32 158 °F) Relative humidity 35 85 % r. h. (non-condensing) Compensated temperature range 15 45 °C (32 113 °F) Mounting position horizontal or slightly tilted	Base instrument	
Warm-up time approx. 25 min Dimensions see technical drawings Weight approx. 21 kg (46.31 lbs.) Display Screen 9.0° colour TFT with touchscreen Resolution 4 6 digits Input methods capacitive touchscreen Connections 7/16°- 20 F SAE Pressure connections 7/16°- 20 F SAE Pressure adapters 6 mm SWAGELOK® threaded pipe connection; others on request Filter elements all pressure ports have 20-micron filters Overpressure protection safety relief valve Permissible pressure Supply Port (Pg. Py'Qc) ~ 110 % FS Measure/Control Port (Pg. Py'Qc) max. 105 % FS Voltage supply AC 90 132 V or AC 180 264 V, 47 63 Hz Power consumption max. 100 VA Permissible amblent conditions Operating temperature 15 35 °C (59 95 °F) Storage temperature 0 70 °C (32 158 °F) Relative humidity 35 85 % r. h. (non-condensing) Compensated temperature range 15 45 °C (32 113 °F) Mounting position h	Instrument	
Dimensions see technical drawings Weight approx. 21 kg (46.31 lbs.) Display Screen 9.0" colour TFT with touchscreen Resolution 46 digits Input methods capacitive touchscreen Connections Pressure connections 7/16*- 20 F SAE Pressure adapters 6 mm SWAGELOK® threaded pipe connection; others on request Filter elements all pressure ports have 20-micron filters Permissible pressure media dry, clean air or nitrogen Overpressure protection safety relief valve Permissible pressure Supply Port (P _s , P _t VQ _c) xax. 105 % FS Measure/Control Port (P _s , P _t VQ _c) max. 105 % FS Voltage supply Power supply AC 90132 V or AC 180264 V, 4763 Hz Power consumption max. 100 VA Permissible ambient conditions Operating temperature 1535 °C (5995 °F) Storage temperature 070 °C (32153 °F) Relative humidity 3585 % r. h. (non-condensing) Compensated temperature range 1545 °C (32113 °F) Mounting position horizontal or slightly titled Control parameters Control stability < 0.001 % FS Reta control 0100 % FS Reta control 0100 % FS Reta control 06,000 ft/min. Stability of the rate control ±0.8 % of the set rate ±10 ft/min External volume 51000 ccm/360 cu.in. Communication Interface RS-232, Ethernet, IEEE-488.2 and USB Command sets	Instrument version	·
Weight approx. 21 kg (46.31 lbs.) Display Screen 9.0° colour TFT with touchscreen Resolution 4 6 digits Input methods capacitive touchscreen Connections 7/16°- 20 F SAE Pressure connections 7/16°- 20 F SAE Pressure adapters 6 mm SWAGELOK® threaded pipe connection; others on request Filter elements all pressure ports have 20-micron filters Permissible pressure media dry, clean air or nitrogen Overpressure protection safety relief valve Permissible pressure Supply Port (P ₈ , P ₈ /Q _c) Supply Port (P ₈ , P ₈ /Q _c) ~ 110 % FS Measure/Control Port (P ₈ , P ₇ /Q _c) max. 105 % FS Voltage supply AC 90 132 V or AC 180 264 V, 47 63 Hz Power consumption max. 100 VA Permissible ambient conditions Operating temperature 15 35 °C (59 95 °F) Storage temperature 15 45 °C (32 158 °F) Relative humidity 35 85 % r.h. (non-condensing) Compensated temperature range 15 45 °C (32 113 °F) Mounting position </td <td>Warm-up time</td> <td>approx. 25 min</td>	Warm-up time	approx. 25 min
Display Screen 9.0" colour TFT with touchscreen Resolution 46 digits Input methods capacitive touchscreen Connections Tressure connections Pressure connections 7/16"- 20 F SAE Pressure adapters 6 mm SWAGELOK® threaded pipe connection; others on request Filter elements all pressure ports have 20-micron filters Permissible pressure media dry. clean air or nitrogen Overpressure protection safety relief valve Permissible pressure Supply Port (P _S , P _V Q _c) ~110 % FS Measure/Control Port (P _S , P _V Q _c) max. 105 % FS Voltage supply AC 90 132 V or AC 180 264 V, 47 63 Hz Power consumption max. 100 VA Permissible ambient conditions Operating temperature Operating temperature 15 35 °C (59 95 °F) Storage temperature 0 70 °C (32 158 °F) Relative humidity 35 85 % r. h. (non-condensing) Compensated temperature range 15 45 °C (32 113 °F) Mounting position horizontal or slightly tilted Control stability < 0.001 % FS <td>Dimensions</td> <td>see technical drawings</td>	Dimensions	see technical drawings
Screen 9.0° colour TFT with touchscreen Resolution 4 6 digits Input methods capacitive touchscreen Connections 7/16°- 20 F SAE Pressure connections 7/16°- 20 F SAE Pressure adapters 6 mm SWAGELOK® threaded pipe connection; others on request Filter elements all pressure ports have 20-micron filters Permissible pressure media dry. clean air or nitrogen Overpressure protection safety relief valve Permissible pressure **** Supply Port (P ₈ , P _Y Q _c) ~110 % FS Measure/Control Port (P ₈ , P _Y Q _c) max. 105 % FS Voltage supply AC 90 132 V or AC 180 264 V, 47 63 Hz Power supply AC 90 132 V or AC 180 264 V, 47 63 Hz Power principle ambient conditions ***Or (32 158 °F) Operating temperature 15 35 °C (59 95 °F) Storage temperature range 15 45 °C (32 113 °F) Mounting position horizontal or slightly tilted Control stability < 0.001 % FS	Weight	approx. 21 kg (46.31 lbs.)
Resolution 4 6 digits capacitive touchscreen Connections Pressure connections 7/16*-20 F SAE Pressure adapters 6 mm SWAGELOK® threaded pipe connection; others on request Filter elements all pressure protection safety relief valve Permissible pressure media dry, clean air or nitrogen Overpressure protection safety relief valve Permissible pressure Supply Port (P _S , P ₄ /Q _c) ~ 110 % FS Measure/Control Port (P _S , P ₄ /Q _c) max. 105 % FS Voltage supply Power supply AC 90 132 V or AC 180 264 V, 47 63 Hz Power consumption max. 100 VA Permissible ambient conditions Operating temperature 15 35 °C (59 95 °F) Storage temperature 0 70 °C (32 158 °F) Relative humidity 35 85 % r. h. (non-condensing) Compensated temperature range 15 45 °C (32 113 °F) Mounting position horizontal or slightly tilted Control parameter Control stability < 0.001 % FS Control stability < 25 s; time can be changed by means of rate control Control range 0 100 % FS Rate control 0 6,000 ft/min. Stability of the rate control ±0 60 cu.in. Communication Interface RS-232, Ethernet, IEEE-488.2 and USB Mensor, WIKA SCPI	Display	
Input methods capacitive touchscreen Connections 7/16*- 20 F SAE Pressure connections 7/16*- 20 F SAE Pressure adapters 6 mm SWAGELOK® threaded pipe connection; others on request Filter elements all pressure ports have 20-micron filters Permissible pressure media dry, clean air or nitrogen Overpressure protection safety relief valve Permissible pressure **** **Supply Port (P _s , P _t /Q _c)*** *** max. 105 % FS** **Measure/Control Port (P _s , P _t /Q _c)** **max. 105 % FS** **Woltage supply** **Power supply** **Power supply** **Power supply** **Power supply** **Power consumption** **max. 100 VA** **Permissible ambient conditions** **Operating temperature** **Operating temperature** **Operating temperature** **15 35 °C (59 95 °F)* **Storage temperature** **Operating temperature** **15 35 °C (59 95 °F)* **Storage temperature** **Operating temperature** **15 45 °C (32 113 °F)* **Mounting position** **Nontrol parameters** **Control stability** **Control stability** **Control stability** **Control time** **Control time** **Control tage** **Outrol stability** **Control time** **Control time*	Screen	9.0" colour TFT with touchscreen
Pressure connections 7/16'-20 F SAE Pressure adapters 6 mm SWAGELOK® threaded pipe connection; others on request Filter elements all pressure ports have 20-micron filters Permissible pressure media dry, clean air or nitrogen Overpressure protection safety relief valve Permissible pressure Supply Port (P ₈ , P ₁ V _Q) ~ 110 % FS Measure/Control Port (P ₈ , P ₁ V _Q) max. 105 % FS Voltage supply Power supply AC 90 132 V or AC 180 264 V, 47 63 Hz Power consumption max. 100 VA Permissible ambient conditions Operating temperature 15 35 °C (59 95 °F) Storage temperature 0 70 °C (32 158 °F) Relative humidity 35 85 % r. h. (non-condensing) Compensated temperature range 15 45 °C (32 113 °F) Mounting position brizontal or slightly tilted Control parameters Control stability < 0.001 % FS Control time < 25 s; time can be changed by means of rate control Control range 0 100 % FS Rate control 0 6.000 ft/min. Stability of the rate control ±0.8 % of the set rate ±10 ft/min External volume 50 1000 ccm / 3 60 cu. in. Communication Interface RS-232, Ethernet, IEEE-488.2 and USB Command sets Mensor, WIKA SCPI	Resolution	4 6 digits
Pressure connections 7/16°-20 F SAE Pressure adapters 6 mm SWAGELOK® threaded pipe connection; others on request Filter elements all pressure ports have 20-micron filters Permissible pressure media dry, clean air or nitrogen Overpressure protection safety relief valve Permissible pressure Supply Port (P ₈ , P ₄ /Q _c) ~ 110 % FS Measure/Control Port (P ₈ , P ₄ /Q _c) max. 105 % FS Voltage supply Power supply AC 90 132 V or AC 180 264 V, 47 63 Hz Power consumption max. 100 VA Permissible ambient conditions Operating temperature 15 35 °C (59 95 °F) Storage temperature 0 70 °C (32 158 °F) Relative humidity 35 85 % r. h. (non-condensing) Compensated temperature range 15 45 °C (32 113 °F) Mounting position horizontal or slightly tilted Control parameters Control stability < 0.001 % FS Rate control time < 25 s; time can be changed by means of rate control Control range 0 100 % FS Rate control 20 100 % FS Rate control ±0.8 % of the set rate ±10 ft/min External volume 50 1000 ccm / 3 60 cu.in. Communication Interface RS-232, Ethernet, IEEE-488.2 and USB Command sets Mensor, WIKA SCPI	Input methods	capacitive touchscreen
Pressure adapters 6 mm SWAGELOK® threaded pipe connection; others on request Filter elements all pressure ports have 20-micron filters Permissible pressure media dry, clean air or nitrogen Overpressure protection safety relief valve Permissible pressure Supply Port (Ps, P _t /Q _c) ~110 % FS Measure/Control Port (Ps, P _t /Q _c) max. 105 % FS Voltage supply Power supply AC 90 132 V or AC 180 264 V, 47 63 Hz Power consumption max. 100 VA Permissible ambient conditions Operating temperature 15 35 °C (59 95 °F) Storage temperature 0 70 °C (32 158 °F) Relative humidity 35 85 % r. h. (non-condensing) Compensated temperature range 15 45 °C (32 113 °F) Mounting position brizontal or slightly tilted Control parameters Control stability < 0.001 % FS Control time < 25 s; time can be changed by means of rate control Control range 0 6,000 ft/min. Stability of the rate control ±0.8 % of the set rate ±10 ft/min External volume 50 1000 ccm / 3 60 cu.in. Communication Interface RS-232, Ethernet, IEEE-488.2 and USB Command sets Mensor, WIKA SCPI	Connections	
Filter elements all pressure ports have 20-micron filters Permissible pressure media dry, clean air or nitrogen Overpressure protection safety relief valve Permissible pressure Supply Port (P _S , P _Y /Q _c) ~110 % FS Measure/Control Port (P _S , P _Y /Q _c) max. 105 % FS Voltage supply Power supply AC 90 132 V or AC 180 264 V, 47 63 Hz Power consumption max. 100 VA Permissible ambient conditions Operating temperature 15 35 °C (59 95 °F) Storage temperature 0 70 °C (32 113 °F) Relative humidity 35 85 % r. h. (non-condensing) Compensated temperature range 15 45 °C (32 113 °F) Mounting position horizontal or slightly tilted Control parameters Control stability < 0.001 % FS Control time < 25 s; time can be changed by means of rate control Control range 0 100 % FS Rate control	Pressure connections	7/16"- 20 F SAE
Permissible pressure media dry, clean air or nitrogen Overpressure protection safety relief valve Permissible pressure Supply Port (P _S , P _Y /Q _C) ~ 110 % FS Measure/Control Port (P _S , P _Y /Q _C) max. 105 % FS Voltage supply Power supply AC 90 132 V or AC 180 264 V, 47 63 Hz Power consumption max. 100 VA Permissible ambient conditions Operating temperature 15 35 °C (59 95 °F) Storage temperature 0 70 °C (32 158 °F) Relative humidity 35 85 % r. h. (non-condensing) Compensated temperature range 15 45 °C (32 113 °F) Mounting position horizontal or slightly tilted Control parameters Control stability < 0.0.01 % FS Control time < 25 s; time can be changed by means of rate control Control range 0 100 % FS Rate control 0 6,000 ft/min. Stability of the rate control ± .0.8 % of the set rate ±10 ft/min External volume 50 1000 ccm / 3 60 cu.in. Communication Interface RS-232, Ethernet, IEEE-488.2 and USB Command sets Mensor, WIKA SCPI	Pressure adapters	6 mm SWAGELOK® threaded pipe connection; others on request
Overpressure protection safety relief valve Permissible pressure Supply Port (P _s , P _t /Q _c) ~ 110 % FS Measure/Control Port (P _s , P _t /Q _c) max. 105 % FS Voltage supply AC 90 132 V or AC 180 264 V, 47 63 Hz Power consumption max. 100 VA Permissible ambient conditions 35 °C (59 95 °F) Storage temperature 15 35 °C (32 158 °F) Storage temperature 0 70 °C (32 158 °F) Relative humidity 35 85 % r. h. (non-condensing) Compensated temperature range 15 45 °C (32 113 °F) Mounting position horizontal or slightly tilted Control parameters Control stability < 0.001 % FS	Filter elements	all pressure ports have 20-micron filters
Permissible pressure Supply Port (P_s , P_t/Q_c) $\sim 110 \% FS$ Measure/Control Port (P_s , P_t/Q_c) max. 105 % FS Voltage supply Power supply $AC 90 132 V \text{ or } AC 180 264 V, 47 63 Hz$ Power consumption max. 100 VA Permissible ambient conditions Operating temperature $15 35 ^{\circ}C (59 95 ^{\circ}F)$ Storage temperature $0 70 ^{\circ}C (32 158 ^{\circ}F)$ Relative humidity $0 45 ^{\circ}C (32 113 ^{\circ}F)$ Mounting position horizontal or slightly tilted Control parameters Control stability $0 45 ^{\circ}C (32 131 ^{\circ}F)$ Control stability $0 45 ^{\circ}C (32 131 ^{\circ}F)$ Pate control $0 100 ^{\circ}FS$ Rate control $0 100 ^{\circ}C ^{$	Permissible pressure media	dry, clean air or nitrogen
Supply Port (P _S , P _Y /Q _c) ~110 % FS Measure/Control Port (P _S , P _Y /Q _c) max. 105 % FS Voltage supply AC 90 132 V or AC 180 264 V, 47 63 Hz Power supply AC 90 132 V or AC 180 264 V, 47 63 Hz Power consumption max. 100 VA Permissible ambient conditions Operating temperature 15 35 °C (59 95 °F) Storage temperature 0 70 °C (32 158 °F) Relative humidity 35 85 % r. h. (non-condensing) Compensated temperature range 15 45 °C (32 113 °F) Mounting position horizontal or slightly tilted Control parameters Control stability < 0.001 % FS	Overpressure protection	safety relief valve
Measure/Control Port (Ps, Pt/Qc) max. 105 % FS Voltage supply AC 90 132 V or AC 180 264 V, 47 63 Hz Power consumption max. 100 VA Permissible ambient conditions Deprating temperature 15 35 °C (59 95 °F) Storage temperature 0 70 °C (32 158 °F) Relative humidity 35 85 % r. h. (non-condensing) Compensated temperature range 15 45 °C (32 113 °F) Mounting position horizontal or slightly tilted Control parameters Control stability < 0.001 % FS Control range 0 100 % FS Rate control 0 6,000 ft/min. Stability of the rate control ±0.8 % of the set rate ±10 ft/min External volume 50 1000 ccm / 3 60 cu.in. Communication Interface RS-232, Ethernet, IEEE-488.2 and USB Command sets Mensor, WIKA SCPI	Permissible pressure	
Voltage supply Power supply AC 90 132 V or AC 180 264 V, 47 63 Hz Power consumption max. 100 VA Permissible ambient conditions Operating temperature 15 35 °C (59 95 °F) Storage temperature 0 70 °C (32 158 °F) Relative humidity 35 85 % r. h. (non-condensing) Compensated temperature range 15 45 °C (32 113 °F) Mounting position horizontal or slightly tilted Control parameters Control stability < 0.001 % FS Control time < 25 s; time can be changed by means of rate control Control range 0 100 % FS Rate control 0 6,000 ft/min. Stability of the rate control ±0.8 % of the set rate ±10 ft/min External volume 50 1000 ccm / 3 60 cu.in. Communication Interface RS-232, Ethernet, IEEE-488.2 and USB Command sets Mensor, WIKA SCPI	Supply Port (P _S , P _t /Q _C)	~ 110 % FS
Power supply AC 90 132 V or AC 180 264 V, 47 63 Hz Power consumption max. 100 VA Permissible ambient conditions Operating temperature 15 35 °C (59 95 °F) Storage temperature 0 70 °C (32 158 °F) Relative humidity 35 85 % r. h. (non-condensing) Compensated temperature range 15 45 °C (32 113 °F) Mounting position horizontal or slightly tilted Control parameters Control stability < 0.001 % FS Control time < 25 s; time can be changed by means of rate control Control range 0 100 % FS Rate control 0 6,000 ft/min. Stability of the rate control ±0.8 % of the set rate ±10 ft/min External volume 50 1000 ccm / 3 60 cu.in. Communication Interface RS-232, Ethernet, IEEE-488.2 and USB Command sets Mensor, WIKA SCPI	Measure/Control Port (P _s , P _t /Q _c)	max. 105 % FS
Power consumption max. 100 VA Permissible ambient conditions Operating temperature 15 35 °C (59 95 °F) Storage temperature 0 70 °C (32 158 °F) Relative humidity 35 85 % r. h. (non-condensing) Compensated temperature range 15 45 °C (32 113 °F) Mounting position horizontal or slightly tilted Control parameters Control stability < 0.001 % FS Control time < 25 s; time can be changed by means of rate control Control range 0 100 % FS Rate control 0 6,000 ft/min. Stability of the rate control ±0.8 % of the set rate ±10 ft/min External volume 50 1000 ccm / 3 60 cu.in. Communication Interface RS-232, Ethernet, IEEE-488.2 and USB Command sets Mensor, WIKA SCPI	Voltage supply	
Permissible ambient conditions Operating temperature 15 35 °C (59 95 °F) Storage temperature 0 70 °C (32 158 °F) Relative humidity 35 85 % r. h. (non-condensing) Compensated temperature range 15 45 °C (32 113 °F) Mounting position horizontal or slightly tilted Control parameters Control stability < 0.001 % FS Control time < 25 s; time can be changed by means of rate control Control range 0 100 % FS Rate control 0 6,000 ft/min. Stability of the rate control ±0.8 % of the set rate ±10 ft/min External volume 50 1000 ccm / 3 60 cu.in. Communication Interface RS-232, Ethernet, IEEE-488.2 and USB Command sets Mensor, WIKA SCPI	Power supply	AC 90 132 V or AC 180 264 V, 47 63 Hz
Operating temperature 15 35 °C (59 95 °F) Storage temperature 0 70 °C (32 158 °F) Relative humidity 35 85 % r. h. (non-condensing) Compensated temperature range 15 45 °C (32 113 °F) Mounting position horizontal or slightly tilted Control parameters Control stability < 0.001 % FS Control time < 25 s; time can be changed by means of rate control Control range 0 100 % FS Rate control 0 6,000 ft/min. Stability of the rate control ±0.8 % of the set rate ±10 ft/min External volume 50 1000 ccm / 3 60 cu.in. Communication Interface RS-232, Ethernet, IEEE-488.2 and USB Command sets Mensor, WIKA SCPI	Power consumption	max. 100 VA
Storage temperature 0 70 °C (32 158 °F) Relative humidity 35 85 % r. h. (non-condensing) Compensated temperature range 15 45 °C (32 113 °F) Mounting position horizontal or slightly tilted Control parameters Control stability < 0.001 % FS Control time < 25 s; time can be changed by means of rate control Control range 0 100 % FS Rate control 0 6,000 ft/min. Stability of the rate control ±0.8 % of the set rate ±10 ft/min External volume 50 1000 ccm / 3 60 cu.in. Communication Interface RS-232, Ethernet, IEEE-488.2 and USB Command sets Mensor, WIKA SCPI	Permissible ambient conditions	
Relative humidity 35 85 % r. h. (non-condensing) Compensated temperature range 15 45 °C (32 113 °F) Mounting position horizontal or slightly tilted Control parameters Control stability < 0.001 % FS Control time < 25 s; time can be changed by means of rate control Control range 0 100 % FS Rate control 0 6,000 ft/min. Stability of the rate control ±0.8 % of the set rate ±10 ft/min External volume 50 1000 ccm / 3 60 cu.in. Communication Interface RS-232, Ethernet, IEEE-488.2 and USB Command sets Mensor, WIKA SCPI	Operating temperature	15 35 °C (59 95 °F)
Compensated temperature range Mounting position horizontal or slightly tilted Control parameters Control stability Control time Control range O 100 % FS Rate control Stability of the rate control External volume Do 1000 ccm / 3 60 cu.in. Communication Interface RS-232, Ethernet, IEEE-488.2 and USB Command sets Mensor, WIKA SCPI	Storage temperature	0 70 °C (32 158 °F)
Mounting position horizontal or slightly tilted Control parameters Control stability < 0.001 % FS Control time < 25 s; time can be changed by means of rate control Control range 0 100 % FS Rate control 0 6,000 ft/min. Stability of the rate control ±0.8 % of the set rate ±10 ft/min External volume 50 1000 ccm / 3 60 cu.in. Communication Interface RS-232, Ethernet, IEEE-488.2 and USB Command sets Mensor, WIKA SCPI	Relative humidity	35 85 % r. h. (non-condensing)
Control parameters Control stability < 0.001 % FS Control time < 25 s; time can be changed by means of rate control Control range 0 100 % FS Rate control 0 6,000 ft/min. Stability of the rate control ±0.8 % of the set rate ±10 ft/min External volume 50 1000 ccm / 3 60 cu.in. Communication Interface RS-232, Ethernet, IEEE-488.2 and USB Command sets Mensor, WIKA SCPI	Compensated temperature range	15 45 °C (32 113 °F)
Control stability < 0.001 % FS Control time < 25 s; time can be changed by means of rate control Control range 0 100 % FS Rate control 0 6,000 ft/min. Stability of the rate control ±0.8 % of the set rate ±10 ft/min External volume 50 1000 ccm / 3 60 cu.in. Communication Interface RS-232, Ethernet, IEEE-488.2 and USB Command sets Mensor, WIKA SCPI	Mounting position	horizontal or slightly tilted
Control time < 25 s; time can be changed by means of rate control Control range 0 100 % FS Rate control 0 6,000 ft/min. Stability of the rate control ±0.8 % of the set rate ±10 ft/min External volume 50 1000 ccm / 3 60 cu.in. Communication Interface RS-232, Ethernet, IEEE-488.2 and USB Command sets Mensor, WIKA SCPI	Control parameters	
Control range 0 100 % FS Rate control 0 6,000 ft/min. Stability of the rate control ±0.8 % of the set rate ±10 ft/min External volume 50 1000 ccm / 3 60 cu.in. Communication Interface RS-232, Ethernet, IEEE-488.2 and USB Command sets Mensor, WIKA SCPI	Control stability	< 0.001 % FS
Rate control 0 6,000 ft/min. Stability of the rate control ±0.8 % of the set rate ±10 ft/min External volume 50 1000 ccm / 3 60 cu.in. Communication Interface Interface RS-232, Ethernet, IEEE-488.2 and USB Command sets Mensor, WIKA SCPI	Control time	< 25 s; time can be changed by means of rate control
Stability of the rate control ±0.8 % of the set rate ±10 ft/min External volume 50 1000 ccm / 3 60 cu.in. Communication Interface RS-232, Ethernet, IEEE-488.2 and USB Command sets Mensor, WIKA SCPI	Control range	0 100 % FS
External volume 50 1000 ccm / 3 60 cu.in. Communication Interface RS-232, Ethernet, IEEE-488.2 and USB Command sets Mensor, WIKA SCPI	Rate control	0 6,000 ft/min.
Communication Interface RS-232, Ethernet, IEEE-488.2 and USB Command sets Mensor, WIKA SCPI	Stability of the rate control	±0.8 % of the set rate ±10 ft/min
Interface RS-232, Ethernet, IEEE-488.2 and USB Command sets Mensor, WIKA SCPI	External volume	50 1000 ccm / 3 60 cu.in.
Command sets Mensor, WIKA SCPI	Communication	
Command sets Mensor, WIKA SCPI	Interface	RS-232, Ethernet, IEEE-488.2 and USB
Response time approx. 100 ms	Command sets	
	Response time	

Approvals

Logo	Description	Country
CE	EC declaration of conformity ■ EMC directive 2004/108/EC ⁴⁾ EN 61326-1 emission (group 1, class A) and interference immunity (industrial application) ■ Low voltage directive 2006/95/EC, EN 61010-1	European Community
EAC	EAC ■ Electromagnetic compatibility ■ Low voltage directive	Eurasian Economic Community
-	MTSCHS Permission for commissioning	Kazakhstan

⁴⁾ Warning! This is class A equipment for emissions and is intended for use in industrial environments. In other environments, e.g. residential or commercial installations, it can intefere with other equipment under certain conditions. In such circumstances the operator is expected to take the appropriate measures.

Certificates

Certificate	
Calibration ⁵⁾	Standard: 3.1 calibration certificate per DIN EN 10204 Option: DKD/DAkkS calibration certificate
Recommended recalibration interval	1 year (dependent on conditions of use)

⁵⁾ Calibration in a horizontal position.

Approvals and certificates, see website

Modular design of the CPA8001

Accuracy and stability

The total measurement uncertainty of CPA8001 complies with the RVSM directive. Thanks to special, patented valve technology, altitudes or altitude rates as well as airspeed at large volumes can be controlled precise and stable.

Interchangeable sensors

The interchangeable sensors are a special feature of the Mensor calibration instruments. Interchangeable sensors guarantee long-term operation with practically no downtime. Sensors removed for calibration can be replaced by freshly calibrated sensors in less than three minutes. The ability to remove a sensor for calibration and replace it with a freshly calibrated sensor while the instruments remains in service saves time and money.

Emulation and drop-in compatibility

The CPA8001 controller can receive and understand commands intended for other ADTS units, including the Mensor ADTS 8201 controller. This provides drop-in emulation of aging or obsolete ADTS calibrators with no programming changes. Drop-in emulation saves time plus established processes or procedures can remain in place.

Modular design

Modular design simplifies maintenance. The electronic module and the controller are stand-alone assemblies that require no maintenance. Should, however, maintenance be necessary, each component can be removed and easily replaced with a new assembly.



Modular parts of the hardware (Sensor CPR8001)

Special features of the CPA8001

Outstanding control performance

The CPA8001 (ADTS) air data test set convinces particularly with outstanding control performance. The control unit guarantees fast, harmonic and overshoot-free control of pressure values with the highest precision and a very high control stability.

Particularly adaptable to any application

The controller has an short warm-up time of approx. 25 minutes. In addition, it can be automatically adopted to the test volume.

Simple operation

The lean and unambiguous menu structure ensures a particularly high user-friendliness.

Long-term stability and low maintenance

As a result of the high-quality precision pressure sensor technology, the instrument offers an excellent measuring accuracy and long-term stability. Furthermore, special patented needle valve technology ensures a low-noise and low-wear control of pressure.

Remote recertification

The front panel of the CPA8001 air data test set contains a hinged door that can be opened using a Phillips head screwdriver. The dual (P_s/P_t or P_s/Q_c) pressure sensor CPR8001 can be removed by loosening a thumb screw and lifting it out of its captive cradle.

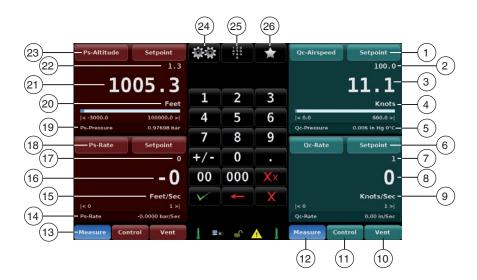
The CPR8001 can then be calibrated using the remote calibration sled (optional). After the sensor is calibrated it can be inserted back into the CPA8001 to resume operation.

An additional dual pressure sensor can also be purchased in order to have a reserve pressure sensor with a fresh calibration on hand to immediately replace the pressure sensor requiring calibration. This feature virtually eliminates downtime for the operation of the CPA8001 air data test set.

Touchscreen and intuitive operator interface

The CPA8001 (ADTS) air data test set has a high definition colour touchscreen with an intuitive menu structure and job specific screens. Each user level is password protected. Set points for altitude, altitude rate, airspeed and airspeed rate are initially in a pending state and can be activated simultaneously.

Standard desktop / main screen



- 1) Frame for Pt/Qc channel
- Set point (airspeed)
- Current measuring value (airspeed)
- (4) Current unit (airspeed)
- (5) Current airspeed (pressure unit)
- 6 Frame for acceleration
- (7) Set point (acceleration)
- (8) Current measuring value (acceleration)
- 9 Current unit (acceleration)
- (10) VENTING (Go to ground)

The instrument controls by a user adjustable altitude rate the system, including the test set-ups to the atmosphere that are connected to the test port.

(11) CONTROL

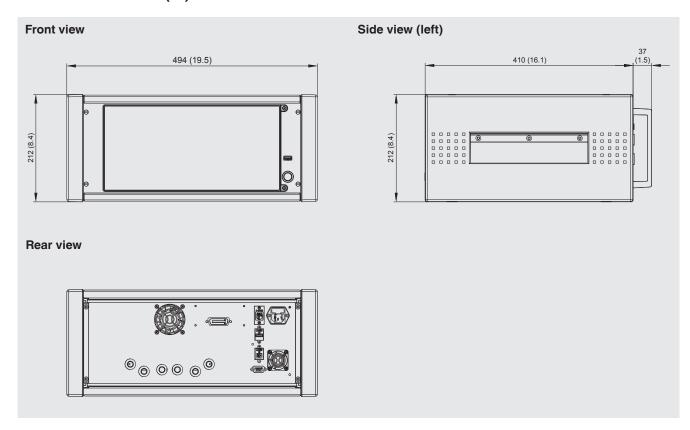
In control mode the instrument provides a very precise pressure at the test port of the respective channel in accordance with the desired value setting.

12 MEASURE

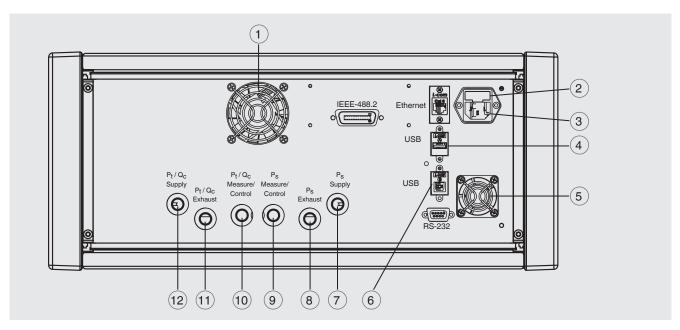
In measure mode, the pressure present at the test port is measured with high accuracy (if you switch directly from **CONTROL** to **MEASURE** mode, the last controlled pressure in the connected test assembly will be maintained/locked).

- (13) Operating modes
- (14) Current altitude rate in pressure unit
- (15) Current unit (slew rate)
- (16) Current measuring value (slew rate)
- (17) Set point (slew rate)
- (18) Frame for altitude rate
- (19) Current altitude in pressure unit
- (20) Current unit (altitude)
- (21) Current measuring value (altitude)
- (22) Set point (altitude)
- (23) Frame for P_s channel
- (24) General settings
- 25) Input via numerical keypad
- (26) Favourites settings

Dimensions in mm (in)



Electrical and pressure connections - rear view



- 1 Fan
- (2) Microfuse
- 3 Power supply
- 4 USB interface (host) for service
- 5 Fan
- (6) USB interface (instrument) for remote communication
- 7 Supply port P_s
- 8 Exhaust port Ps
- 9 Measure/Control port Ps
- (10) Measure/Control port Pt / Qc
- 11) Exhaust port Pt/Qc
- (12) Supply port P_t/Q_c

Scope of delivery

- Air data test set controller model CPA8001
- Approx. 2 m (6 ft) power cord
- Operating instructions
- 3.1 calibration certificate per DIN EN 10204

Options

- Reference pressure sensor model CPR8001
- DKD/DAkkS calibration certificate
- 19" rack mounting with side panels
- Barometric reference

Accessories

- Calibration sled
- Pressure adapters
- Interface cable

Ordering information

Model / Type of housing / Reference pressure sensor / Barometric reference / Barometric reference calibration / Vacuum reference sensor / Vacuum reference sensor calibration / Power cord / Pressure connection adapter / Additional order information

© 2015 WIKA Alexander Wiegand SE & Co. KG, all rights reserved.

The specifications given in this document represent the state of engineering at the time of publishing. We reserve the right to make modifications to the specifications and materials.

Page 8 of 8

WIKA data sheet CT 29.01 · 01/2016



WIKA Alexander Wiegand SE & Co. KG Alexander-Wiegand-Straße 30 63911 Klingenberg/Germany

Tel. +49 9372 132-0 Fax +49 9372 132-406

info@wika.de www.wika.de